IDE//\L

The perfect IDEAL cutting machine for any requirement.



# THE 56. Redefining efficient guillotining.

Next-generation programmable powered guillotine – for increased efficiency and productivity by working smarter. Well-designed digital functions, intuitive controls, and easy to use: THE 56 makes guillotine work easier and more satisfying than ever – even on demanding projects. Enjoy optimised workflows and flawless precision.



Intuitive software with comprehensive features and operation via touch and swipe gestures – just like a tablet or smartphone.



Beautifully simple. The smart graphical user interface enables innovative control, programming and easy project handling.



More info on THE 56: ideal.de 40%

faster clamping and cutting than the previous series

50%

higher maximum clamping pressure than the previous series

100%

faster backgauge than the previous series



Precise cutting edges for every cut and every type of paper: standard when working with THE 56. Of course, there is sophisticated technology behind this, but we have gone even further. The clever construction with the cleverly placed controls also ensures pleasantly smooth workflows – so you effortlessly achieve the best cutting results.

#### A 15.6" multi-touch display

Functional graphical user interface for intuitive tablet-like work and clear main screen with intelligently split display. The tilt adjustable display can be ergonomically adapted to body height and lighting conditions.

#### **B** PRECISION DRIVE

The manual fine adjustment of the backgauge ensures maximum precision – user-friendly via the ergonomic control element at the front of the machine.

#### © EASY-TOUCH cut activating

Safe true two-hand operation: A cut can be executed conveniently and safely by means of the EASY-TOUCH blade activating buttons with integrated optical signals indicating the operational status.

#### Mechanical foot clamp

Ergonomic foot pedal for independent mechanical pre-clamping or as a mechanical cutting line indicator.

## **THE 56**

Well-designed – best equipment for best results. Made in Germany. Next-generation programmable powered guillotine. With IR light beam safety curtain and hydraulic clamp drive.

- Comprehensive SCS safety package
- Intuitive software with comprehensive features
- Electro-mechanical precision blade drive and hydraulic clamp drive
- Clamp bar with infinitely programmable adjustment of the required clamping pressure via the touchscreen
- Individually adjustable, ergonomic table height
- Blade made from high-quality steel
- Ergonomically accessible blade depth adjustment on the front of the machine (patent-pending)
- · Integrated cutting stick change function
- Integrated tool storage at the front of the machine
- Lift truck compatible stand with storage shelf

### Optional accessories (at an extra cost):

Additional side tables (1 set; left and right) Cladding panels for stand Mobile container for cutting material



	THE 56
Cutting length, mm	560
Cutting height, mm	80/771
Narrow cut, mm	< 15/601
Table depth, mm	560
Dimensions, mm (H x W x D)	1523 x 979/1779 <sup>2</sup> x 1211
Power supply (other voltages available) 230 V / 50 Hz	
Weight, kg	303 / 3162 / 3283

 $<sup>^{1}</sup>$  with false clamp installed  $^{2}$  with side tables  $^{3}$  with side tables and cladding panels

# **Guillotines**

# Electro-mechanical or hydraulic – with IR lightbeam safety curtain









	4860	5260	6660
Cutting length, mm	475	520	650
Cutting height, mm	80	80	80
Narrow cut, mm	35	35	25
Table depth, mm	450	520	610
Blade drive	electromechanical	electromechanical	electromechanical
Clamping system	automatic clamp	automatic clamp	automatic clamp
Foot pedal for pre-clamping	_	_	_
Backgauge	electric	electric	electric
Manual backgauge setting	electronic hand wheel	electronic hand wheel	electronic hand wheel
Measurement indication	digital display (mm/inches)	digital display (mm/inches)	digital display (mm/inches)
Electronic control for backgauge	touch pad	touch pad	touch pad
Program mode	99 programs, 99 steps	99 programs, 99 steps	99 programs, 99 steps
Air table (air jets on front and rear table)	_	_	_
Optical cutting line indicator with bright LEDs	•	•	•
IR light beam safety curtain on front table	•	•	•
Three-step front table illumination	•	•	•
EASY-CUT (patented blade activating bars)	•	•	•
Practical hook-in tool holder on back table	•	•	•
Optional accessories (at an extra cost)	set of side tables	set of side tables	set of side tables
Dimensions, mm (H x W x D)	1296 x 762/1349 <sup>3</sup> x 992	1293 x 860/1436 <sup>3</sup> x 1126	1293 x 992/1565 <sup>3</sup> x 1220
Power supply <sup>5</sup>	230 V / 50 Hz / 1.42 KW	230 V / 50 Hz / 1.42 kW	230 V / 50 Hz / 1.42 KW
	232 / 2413	257 / 266 <sup>3</sup>	312 / 3213



### IR safety curtain

The light beam safety curtain on the professional guillotines ensures the highest level of safety and cutting convenience.



### Easy-to-use touch pad

Extremely convenient: Electronic, programmable control module for the power backgauge with multilingual touch pad.



#### EASY-CUT activating bars

The innovative cutting system with convenient two-hand operation via patented blade activating bars.



#### Electronic hand wheel


Ideal for manual backgauge positioning, the electronic hand wheel has infinitely variable speed control (from very slow to very fast).







5560	5560 LT	7260 LT
550	550	720
95/924	95/924	80/784
32/604	32/60 <sup>4</sup>	20/904
570	570	720
hydraulic	hydraulic	electromechanical
hydraulic clamp	hydraulic clamp	hydraulic clamp
•	•	•
electric	electric	electric
electronic hand wheel	electronic hand wheel	electronic hand wheel
digital display (mm/inches)	digital display (mm/inches)	digital display (mm/inches)
touch pad	touch pad	touch pad
99 programs, 99 steps	99 programs, 99 steps	99 programs, 99 steps
_	•	•
•	•	•
•	•	•
•	•	•
•	•	•
•	•	•
set of side tables	set of side tables	set of side tables
1370 x 1070/1630 <sup>3</sup> x 1400	1370 x 1070/1630 <sup>3</sup> x 1400	1335 x 1305/2100 <sup>3</sup> x 1540/1600 <sup>3</sup>
230 V / 50 Hz / 1.5 KW	230 V / 50 Hz / 1.5 KW	400 V / 50 Hz / 3P+N+PE / 1.9 KW
369 / 386³	369 / 386³	588 / 6283



#### Optical cutting line

The optical cutting line indicator with especially bright and durable LEDs guarantees easy alignment of cutting marks for precise cuts.



#### Practical tool holder

The practical hook-in tool holder is placed on the back table and keeps all necessary tools for blade change and service jobs within reach.



<sup>3</sup> with side tables

#### Large 7-inch touch pad

Professional control module for the programmable power backgauge with multi-lingual touch pad (models 5560 and 7260).



5 other voltages available

#### Air table

<sup>4</sup> with false clamp

The front and rear table of selected cutters are equipped with air jets for easy and effortless handling of large paper stacks (5560 LT and 7260 LT).

# **Guillotines**

## Electro-mechanical







	4815	4850
Cutting length, mm	475	475
Cutting height, mm	80	80
Narrow cut, mm	30	30
Table depth, mm	458	458
Blade drive	electromechanical	electromechanical
Clamping system	spindle clamp	automatic clamp
Backgauge	manual	manual
Manual backgauge setting	hand crank	hand crank
Measurement indication	digital display (mm/inches) on front table	digital display (mm/inches) on front table
Electronic control for backgauge	_	_
Program mode	_	_
Blade made of German high quality steel	•	•
Optical cutting line indicator with bright LEDs	•	•
Electronically controlled safety cover on front table	•	•
Practical stand and storage shelf (standard equipment)	•	•
EASY-CUT patented blade activating bars (two-hand operation)	•	•
Practical hook-in tool holder on back table	•	•
Optional accessories (at an extra cost)	set of side tables	set of side tables
Dimensions, mm (H x W x D)	1410 x 762/1349 <sup>3</sup> x 1053	1296 x 762/1349 <sup>3</sup> x 1053
Power supply <sup>5</sup>	230 V / 50 Hz / 1.1 KW	230 V / 50 Hz / 1.42 KW
Weight, kg	212 / 2213	225 / 234 <sup>3</sup>




### Practical tool holder

The practical hook-in tool holder is placed on the back table and keeps all necessary tools for blade change and service jobs within reach.



### **EASY-CUT** activating bars

The innovative cutting system with convenient two-hand operation via patented blade activating bars.



#### Optical cutting line

The optical cutting line indicator with especially bright and durable LEDs guarantees easy alignment of cutting marks for precise cuts.



### Digital measurement readout

The digital measurement readout allows an exact positioning of the backgauge, which is set by a hand crank.







4855	5255	6655
475	520	650
80	80	80
35	35	25
450	520	610
electromechanical	electromechanical	electromechanical
automatic clamp	automatic clamp	automatic clamp
electric	electric	electric
electronic hand wheel	electronic hand wheel	electronic hand wheel
digital display (mm/inches)	digital display (mm/inches)	digital display (mm/inches)
touch pad	touch pad	touch pad
99 programs, 99 steps	99 programs, 99 steps	99 programs, 99 steps
•	•	•
•	•	•
•	•	•
•	•	•
•	•	•
•	•	•
set of side tables	set of side tables	set of side tables
1296 x 762/1349³ x 992	1293 x 860/1436³ x 1120	1293 x 992/1565 <sup>3</sup> x 1220
230 V / 50 Hz / 1.42 kW	230 V / 50 Hz / 1.42 KW	230 V / 50 Hz / 1.42 KW
228 / 237 <sup>3</sup>	252 / 261 <sup>3</sup>	302 / 3113



Transparent safety guard
The electronically secured front
safety guard swings out of the
way easily and allows safe and convenient cutting.



#### Easy-to-use touch pad

Extremely convenient: Electronic, programmable control module for the power backgauge with multilingual touch pad.



#### Electronic hand wheel

Ideal for manual backgauge positioning, the electronic hand wheel has infinitely variable speed control (from very slow to very fast).





#### Optional side tables

A set of side tables provides additional storage space and is available for all guillotines starting with model 4815 at an extra cost.

# Office guillotines







	4305 (table top model)
Cutting length, mm	430
Cutting height, mm	40
Narrow cut, mm	34
Table depth, mm	435
Blade drive	manual
Clamping system	patented "fast flick" action clamp
Backgauge	manual
Manual backgauge setting	hand crank
Measurement indication	measuring scale (mm/inches)
Safety cover on front table	•
Blade safety device	manual
Blade made of German high quality steel	•
Solid steel blade carrier and adjustable blade guides	•
Optical cutting line indicator with bright LEDs	
EASY-CUT patented blade activating bars	
Optional accessories (at an extra cost)	stand
Dimensions, mm (H x W x D)	400/1150¹ x 880 x 880
Power supply <sup>5</sup>	_
Weight, kg	44 / 541



#### Blade lever

Effortless cutting: Safety blade lever with ergonomically designed handle and patented overload protection while cutting.



### Scale for backgauge

The accurate backgauge and side lays are made from cast aluminium and allow precise alignment of the paper stack.



#### "Fast flick" action clamp

Efficient cutting is guaranteed by the "fast flick" action clamp. Insert paper stack, throw the lever to tighten – cut.



#### Safe blade change

Safe and convenient blade change without removing covers. Blade changing device covers cutting edge of blade to protect the operator.





4315 (table top model)	4350 (table top model)	
430	430	
40	40	
35	35	
435	435	
electromechanical	electromechanical	
patented "fast flick" action clamp	patented automatic clamp	
manual	manual	
hand crank	hand crank	
digital display (mm/inches)	digital display (mm/inches)	
• (electronically controlled)	• (electronically controlled)	
electronic	electronic	
•	•	
•	•	
•	•	
•	•	
stand or cabinet	stand or cabinet	
355/1085 <sup>1</sup> /1080 <sup>2</sup> x 640 x 870	355/1085¹/1080² x 640 x 870	
230 V / 50 Hz / 0.45 KW	230 V / 50 Hz / 0.45 KW	
81 / 911 / 1132	86 / 96¹ / 118²	




#### Cutting stick change

Turning or exchanging the cutting stick can easily be managed from the outside of the guillotine without using any tools.



#### Digital measurement readout

The digital measurement readout allows exact positioning of the backgauge. The indication accuracy of the digital display is 1/10 mm (models 4315 and 4350).



#### Optical cutting line

The optical cutting line indicator with especially bright and durable LEDs guarantees easy alignment of cutting marks for precise cuts (models 4315 and 4350).





#### EASY-CUT activating bars

The innovative cutting system with convenient two-hand operation via patented blade activating bars (models 4315 and 4350).

# **Trimmers**











1133	1142	1135	1046
340	430	350	460
15	15	25	30
A6-A4 / photo sizes	A6-A4 / photo sizes	A6-A4 / letter size	A6-A3/American sizes
_	_	•	•
manual clamp bar	manual clamp bar	automatic / EASY-LIFT	automatic / EASY-LIFT
guard on clamp bar	guard on clamp bar	stationary	stationary
•	•	•	•
•	•	•	•
_	_	_	_
_	_	_	_
	_	_	_
mm	mm	mm / inches	mm / inches
_	_	•	•
250 x 340	250 x 430	304 x 385	356 x 510
85 x 290 x 570	85 x 290 x 660	325 x 340 x 585	385 x 390 x 700
2.5	3	4.5	7.5
	340  15  A6-A4 / photo sizes  — manual clamp bar guard on clamp bar  •  — — — — — mm — 250 x 340  85 x 290 x 570	340 430  15 15  A6-A4 / photo sizes A6-A4 / photo sizes  — manual clamp bar manual clamp bar guard on clamp bar  • • • • — — — — — — — — — — — — — — —	340




Blades from 'Solingen Steel' The high-quality upper and lower blades can be resharpened (models IDEAL 1135 - IDEAL 1110).



Backgauge and scale
The format indications printed on
the cutting tables allow accurate
trimming to the desired size.



**Convenient handle**An ergonomically designed handle fits the hand perfectly and guarantees fatigue-free operation.



**Cutting line indicator**The red cutting line indicator, which is integrated into the clamp bar, allows precise aligning of the paper to be cut.









1138	1158	1171	1110
385	580	710	1100
50	40	40	20 sheets / 4 mm
A6-A4 / letter size	A6-A3 / American sizes	A6-A3 / American sizes	A6–A3 / American sizes
•	•	•	•
manual clamp	manual clamp	manual clamp	foot pedal
automatic	automatic	stationary	stationary
•	•	•	•
•	•	•	•
_			•
_			•
_	_		•
mm / inches	mm / inches	mm / inches	mm / inches
•	•	•	• (machine frame)
356 x 403	356 x 604	506 x 765	760 x 1100
260 x 380 x 575	260 x 390 x 800	520 x 540 x 970	1360 x 830 / 1060¹ x 1390
8	13	21	60



## EASY-LIFT

The patented paper release lever lifts up the automatic clamp for convenient removal of the paper from the cutting table.



Manual clamp
With this solid manual clamping device
a variable clamp pressure can be applied depending on the material to be cut.



Solid blade mounting bracket
Cast aluminium blade mounting bracket
with double pivot bearings for the blade
axle guarantees highly accurate rectangular cuts and a long service life.





#### Front gauge and side table

Practical: A fold-away extension table supports the material to be cut and is especially useful in combination with the adjustable front gauge.

